Platform features

The table below shows the major features and on which software subscription level they are available.

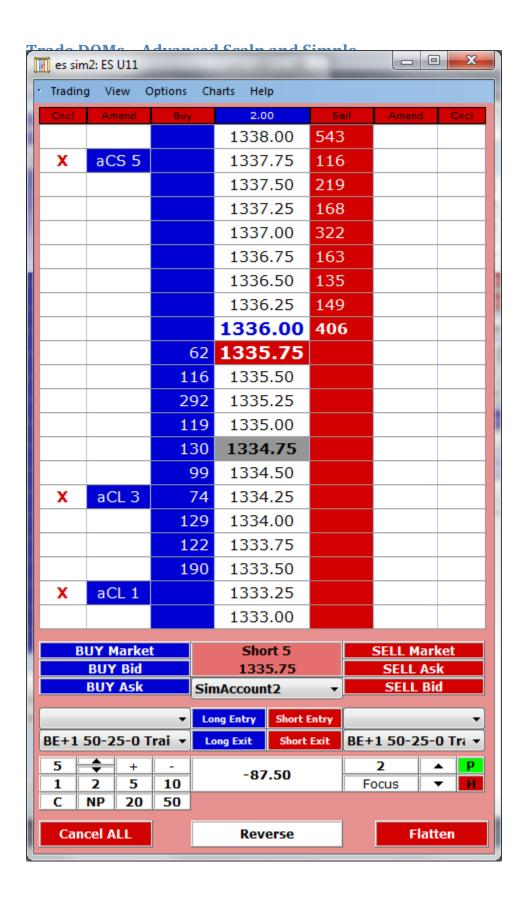
Features	Standard	Auto	Professional
Trading directly from charts (single click)	1	V	*
Trade on different DOM (Depth of Market) screens. Simple DOM, Scalping DOM, Multi DOM / Quote.	1	√	₹
Real time tick-by-tick Charting for both live trading, simulation and replay.	1	1	★
Programmable Chart Alerts	1	V	1
Extensive library of built in technical analysis indicators.	1	V	√
Fibonacci Extension and Projections tools	1	V	√
Up to 6 years of tick-by-tick history for most major markets.	1	√	₹
Account Manager for managing multiple accounts with performance statics metrics	1	V	√
Order Manager to view and manage open orders.	₹	₹	1
Time, Tick, Volume, Range, Reversal and Price Change bars.	1	V	*
Simple order bracketing for the trader who just want to automatically protect the open position.	1	V	√
Multiple Order Target order management for the intermediate trader that requires more flexibility.	₹	√	√
Advanced Order Strategies that provides an easy interface to build advanced combinations of intelligent orders such as bracket orders, trailing stops, indicator trailing stops, average price and net position tracking.	√	4	√
Historical tick-by-tick replay for practicing and evaluating trade setups, order strategies and trade strategies.	1	√	•
Advanced lot size management to get most favorable order positioning in the Exchange order matching queue.	*	V	*
Automatic Email or SMS notifications of order fill events.	V	1	1

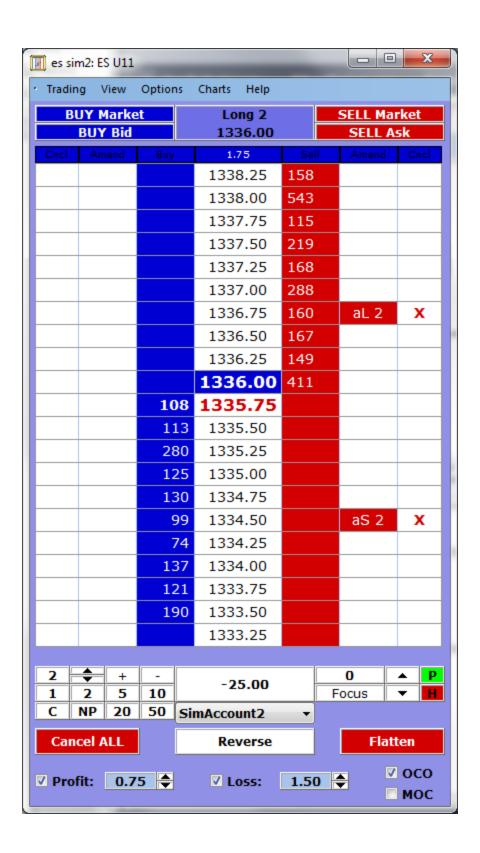
Market Profile (add-on \$39/month)	V	V	*
Woodies CCI (add-on \$0/month)	V	√	*
Strategy Builder / Automation		√	₹
Strategy Builder for automating complex trade setups and strategies.		√	√
Tick-by-Tick back testing of Trade Strategies using the actual bid/offer price at the time of the strategy signal.		√	√
Trade Station and eSignal integration for receiving and executing trade signals.		√	₹
Software API to receive and execute 3 rd party software signals		√	₹
Advanced order flow analytics			V
Volume Study Indicators with trade size filtering such as Cumulative delta, Split Volume and Buy/Sell differentials.			₹
Long term Volume Profiling histogram with trade size filtering.			₹
Volume Map charts with trade size filtering.			V
Institutional Volume Filter to track the bid/ask activity at any point in time with bid/ask pressure indicator and trade size filtering.			*
Pullback bar that measures the pull back from the current bar latest high or low.			4
Equi volume bars to display relative volume between bars			•
Price (excluding any add-ons)	\$59/month	\$109/month	\$159/month

Trade Interfaces

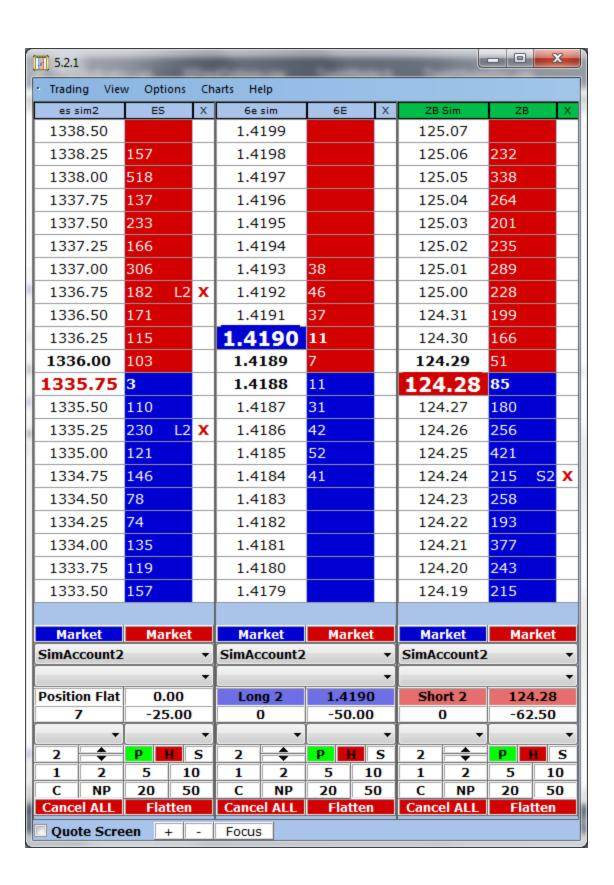
Trade Chart

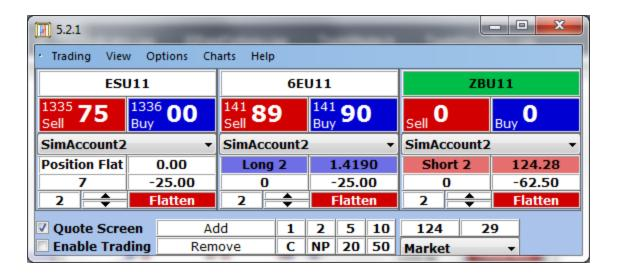






Multi DOM / Quote screen




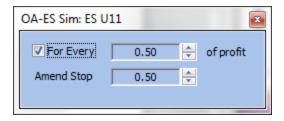


Replay, tick-by-tick

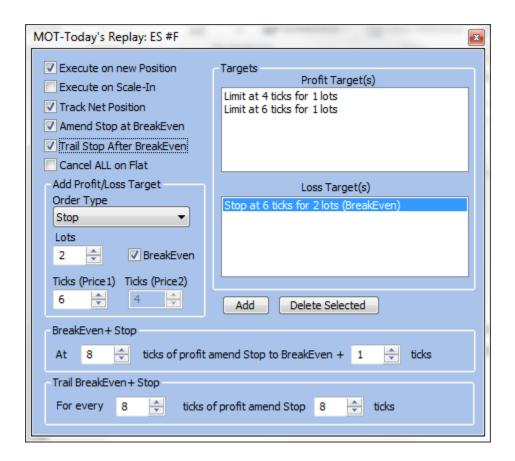






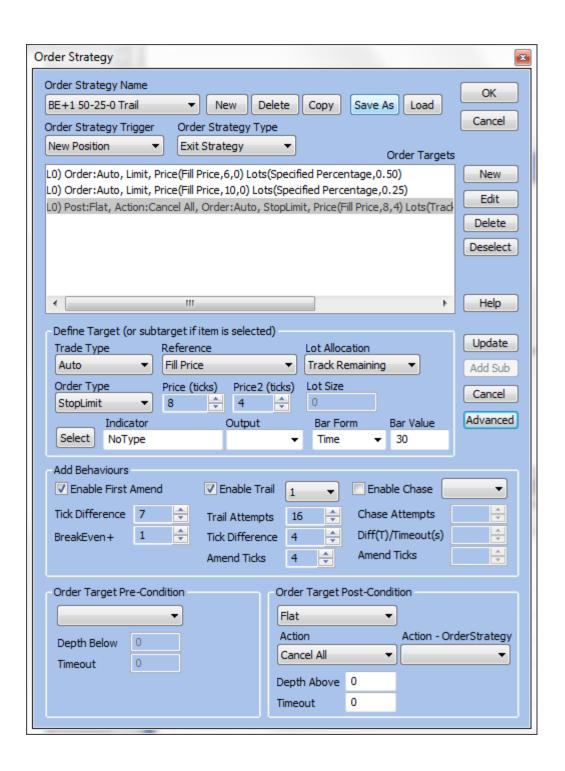


Multiple Order targets



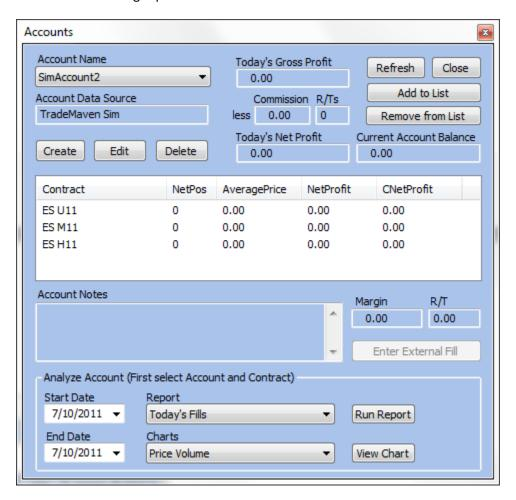
Advanced Order Strategies

An order strategy is a combination of intelligent orders that creates the desired behavior for entering or exiting a trade. Each order can be setup to automatically modify its price or volume depending on external conditions. Pre and Post conditions defines what should happened prior to or after an order completes (either gets filled or cancelled).



Account Manager

The account manager gives you a summary view of the existing accounts, what markets have been traded on each account as well as the last recorded position. Here is also where you can run fill reports on each account to get performance statistics



Fill Report with performance statistics

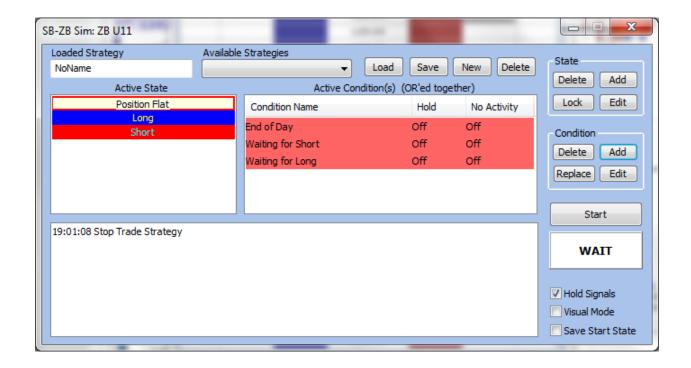
Metric	Value	Metric		Value	Metric		Value	Me	etric	Value	_	Save Fills Excel	As
Profit/Loss	-362.50	Contracts Tr	aded	29	Ticks Up,	/Down	-29.00	Net	Profit/Loss	-362.50@0.00		LXCEI	
Profit/Contract	-12.50	Profit/Trade		-51.79	Profit/Da	ч	-120.83	% V	Vinning Trades	0.00%	≡		
Ticks/Contract	-1.00	Ticks/Trade		-4.14	Ticks/Da	у	-9.67	% L	osing Trades	100.00%			
Trades	7	Winning Trac	des	0	Losing Tr	rades	7	Scra	atched Trades	0			
TimeInMarket	00:00:33	TimeInWin		00:00:00	TimeInLo	oss	00:00:33	Time	eInScratch	00:00:00			
Trade Days	3	Trades/Day		2.33	Contract	ts/Day	9.67	Time	eInMarket/Day	00:00:11			
Larnest Win	0.00	Larnest Loss		-62 50	Lonnest	Time	00-00-10	Shn	rtest Time	00.00.00	Ŧ		
Order ID	State	Contract	Trade	Type F	ill Price	Lots	Ne	etPos	Profit	Cumulativ		Time	
1285102020 i	Filled	ES	Long	11	.33.25	5	0		-250.00	-362.50	09	9/21/10 13:46):4
1285102012	Filled	ES	Short	11	.33.00	5	-5		-187.50	-300.00	09	9/21/10 13:46	:4
1285102012	PartialFilled	ES	Short	11	.33.00	5	-1		-187.50	-300.00	09	9/21/10 13:46	:4
1285102011	Filled	ES	Short	11	.33.00	5	0		-187.50	-300.00	09	9/21/10 13:46	:4
1285102004 H	Filled	ES	Long	11	.33.25	5	5		-125.00	-237.50	09	9/21/10 13:46	:3
1285102001 I	Filled	ES	Short	11	.33.00	5	0		-125.00	-237.50	09	9/21/10 13:46	::
1285102001	PartialFilled	ES	Short	11	.33.00	5	1		-112.50	-225.00	09	9/21/10 13:46	::
1285102001	PartialFilled	ES	Short	11	.33.00	5	2		-100.00	-212.50	09	9/21/10 13:46	::
1285101990 I	Filled	ES	Long	11	.33.25	5	5		-62.50	-175.00	09	9/21/10 13:46	:2
1285101988	Filled	FS	Long	11	33.25	5	n		-62.50	-175.00	ng	9/21/10 13:46	

Order View



Strategy Builder

Using the principles of state-event machines time sequenced strategies can be built that allows step by step condition evaluation prior to triggering a trade. No programming skills are required since the strategy is created using built in dialogs and menus. This tool is also where integrations to TradeStation, eSignal or 3rd party software are done.



Order flow Analytics

